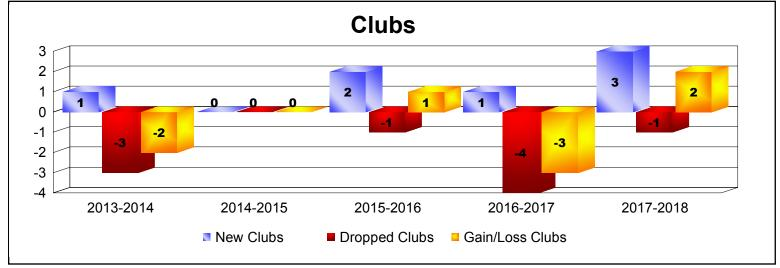
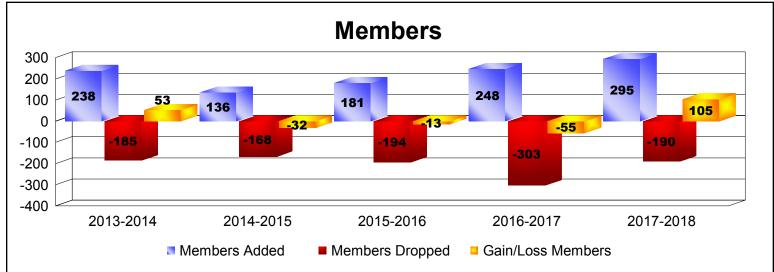
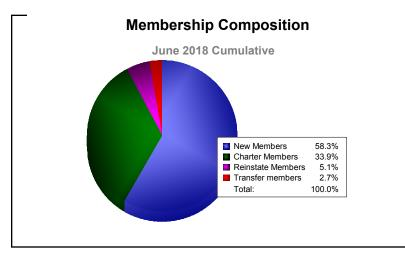
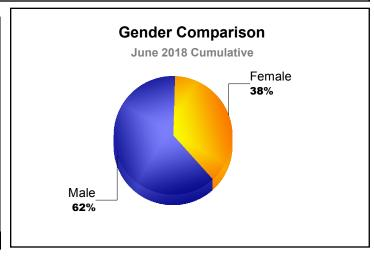
District LC 11 As of June 2018 Cumulative

Year	New Clubs	Dropped Clubs	Gain/ Loss Clubs	New Members	Charter Members	Reinstate Members	Transfer Members	Total Member Added	Total Members Dropped	Gain/ Loss Members
2013-2014	1	-3	-2	142	34	58	4	238	-185	53
2014-2015	0	0	0	111	0	20	5	136	-168	-32
2015-2016	2	-1	1	114	61	5	1	181	-194	-13
2016-2017	1	-4	-3	202	32	4	10	248	-303	-55
2017-2018	3	-1	2	172	100	15	8	295	-190	105
Average	1	-2	0	148	45	20	6	220	-208	12









MBR0065 Page 1 of 1 8/27/2018 9:21:55AM